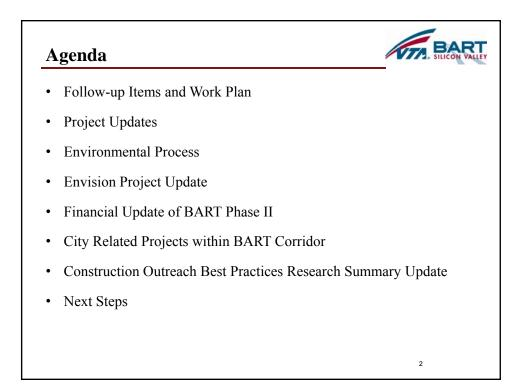
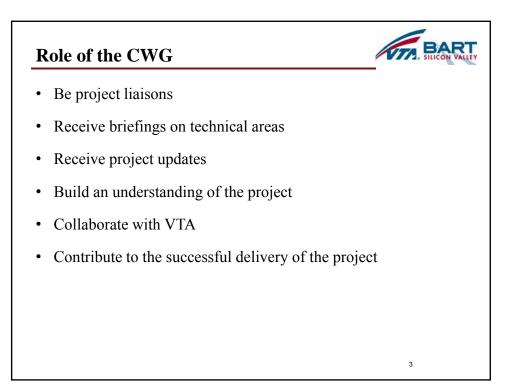
VTA's BART Silicon Valley Phase II Extension

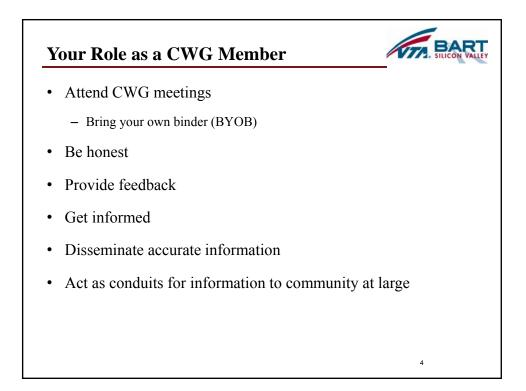
Santa Clara Community Working Group

April 14, 2016







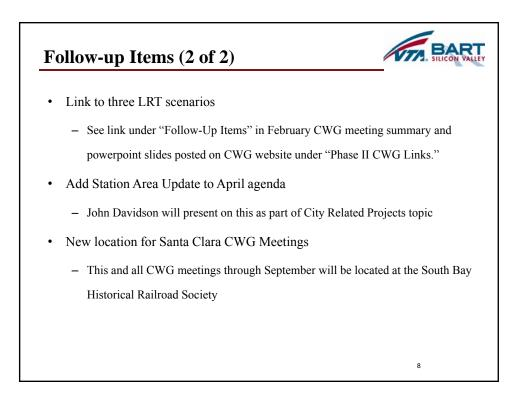


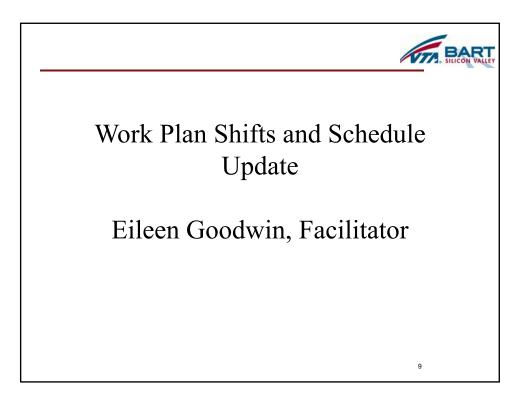
CWG Team Member	Role
Eileen Goodwin	Facilitator
Angela Sipp	Primary Outreach Contact
Leyla Hedayat	Phase II Project Manager
Erica Roecks/ Janice Soriano	Technical Lead
John Davidson	City of Santa Clara – Planning Liaison





Follow-up Items (1 of 2)

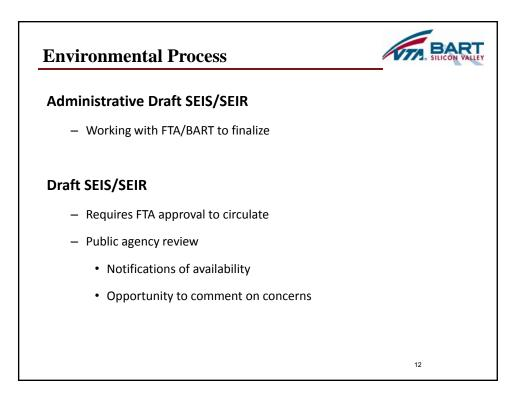
- Remove Proposed East/West Station Process Item from the April agenda.
- Add John Urban to Downtown CWG mailing list
- Why do electric trains stop faster?
 - See attached response from Casey Fromson
- Link to Caltrain EIR identify traction power locations
 - See link under "Follow-Up Items" in February CWG meeting summary
- Link to TRIP Outreach Plan
 - Links to the Next Network Project page and upcoming Next Network
 - Community Meetings are provided in the Follow-Up Items log. (Next Network is
 - a component of TRIP focused on revamping the transit network).



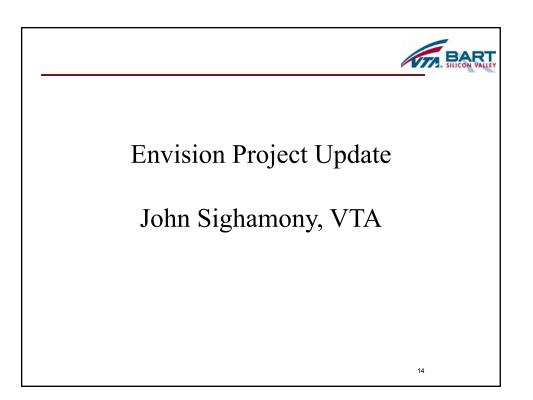





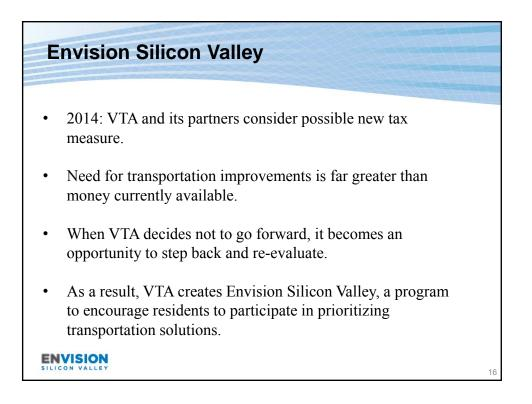












Envision Silicon Valley Process

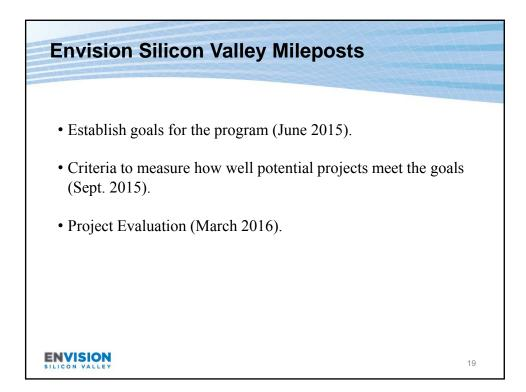
VTA is engaging community leaders in a dynamic visioning process to:

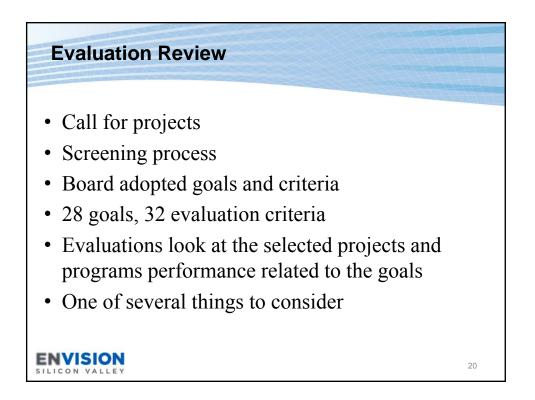
- Discuss current and future transportation needs
- Identify solutions
- Craft funding priorities


ENVISION

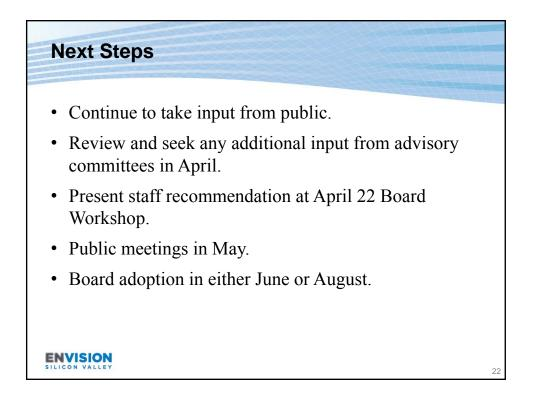






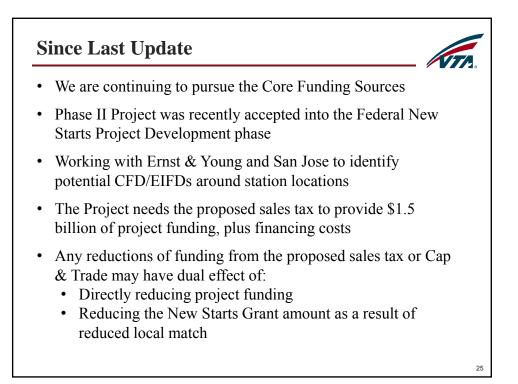


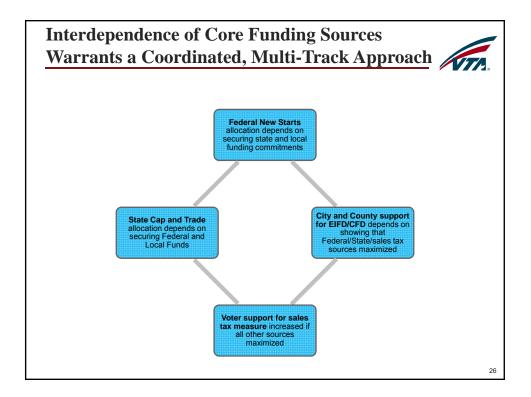


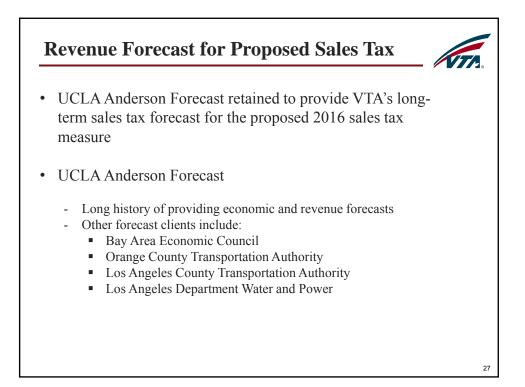







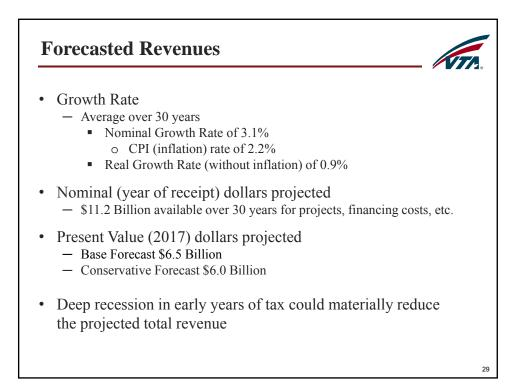


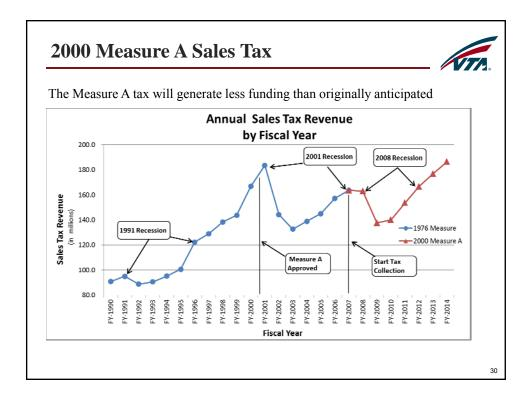


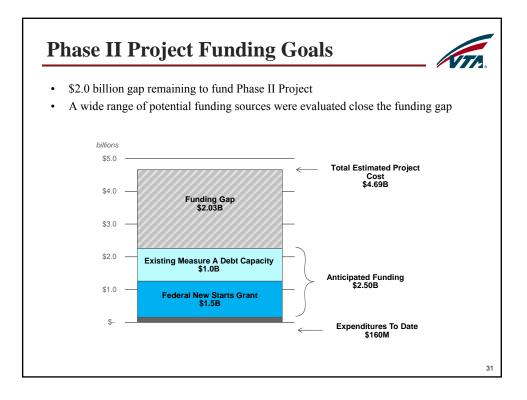





14



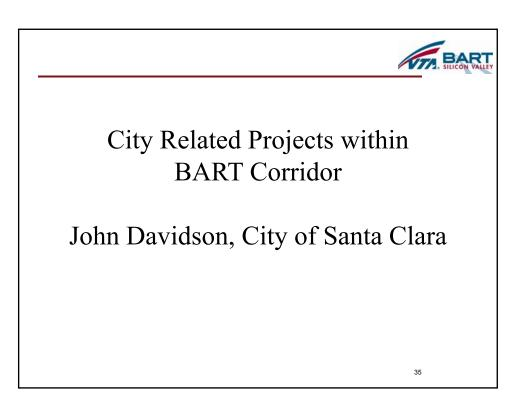


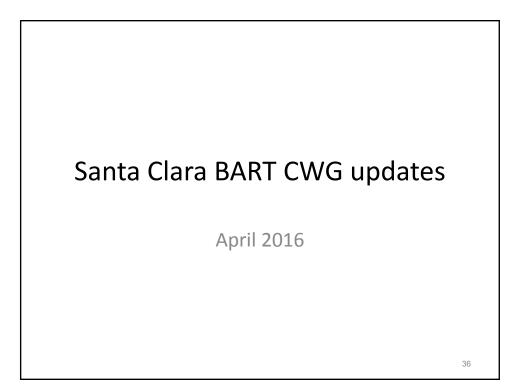


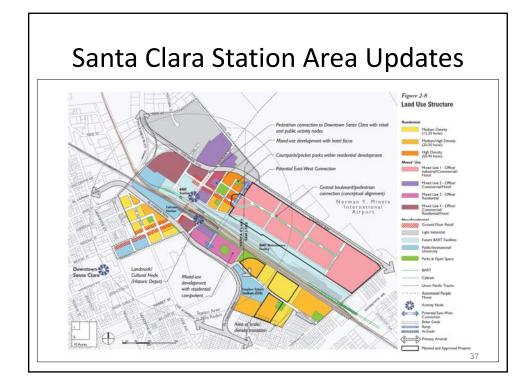


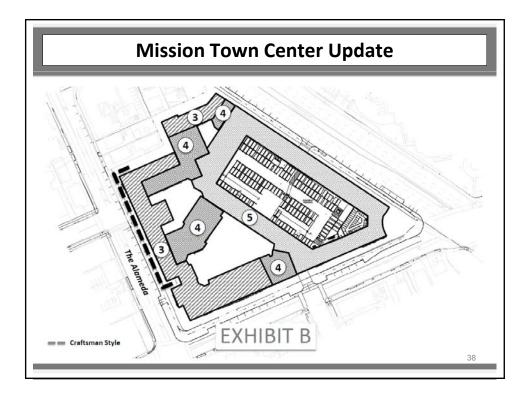
The existing and potential funding sources were prioritized into the follow 3 categories:					
Category	Number of Sources	Potential Value Range*	Description / Purpose of these Tools		
Core Funding Sources (includes \$2.26B already expended or identified funding)	5 sources	\$1.74B – \$6.50B	VTA may pursue aggressively and immediately to help fund the project.		
Complementary Funding Sources	13 sources	\$260M – \$1.42B	These sources take longer and/or are more complex to develop and implement. VTA may investigate further and/or pursue to provide backup sources of funding.		
Other Funding Sources	15 sources	\$50M - \$572M	VTA may pursue some of these sources in the normal course of business but not rely on these to provide any meaningful funding for the project.		

TA is aggressively me time	pursuing the Core Funding Sources; however uncert	ainty will remai
U	or the Additional Core Funding are aggressive. Any s be made up by increases above the Target Value for ot	
Funding Status	Source	Target Value
Spent	Measure A Sales Tax and TCRP	\$160N
Anticipated	Existing 2000 Measure A Sales Tax	\$1.00B
Anticipated	FTA New Starts (anticipated)	\$1.50B
Subtotal Already Exp	bended + Anticipated Funding	\$2.66B
Pursue (New)	Sales Tax 2016 Measure X (excludes financing costs)	\$1.50B
Pursue (New)	Cap & Trade Program (TICRP)	\$750N
Pursue (New)	Mello Roos Community Facilities Districts (DFD)	\$170N
Pursue (New)	Enhanced Infrastructure Financing Districts (EIFD)	\$70N
Subtotal Additional Core Funding		\$2.49B
Total Core Funding Sources (Compare to \$4.69B extimated Project Cost)		\$5.15B









39

SCU Facilities Master Plan

- 5-year plan, including:
 - On-campus housing for 600 additional students
 - Proposed in two residence halls
 - Unified facility for the law school
 - STEM cluster at the center of campus
 - New student health/athletics practice space (Cowell Center)
- Environmental Impact Report for the plan expected to be out in April



